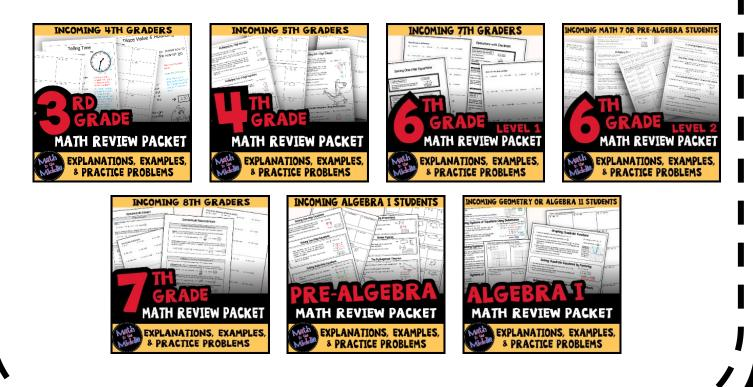


# Thank you for downloading this resource from <u>Math in the Middle</u>!

This purchase grants you (the purchaser) the right to print and copy the resource for your own students. If you wish to share this resource with other teachers, please purchase the appropriate number of additional licenses at a discounted rate.

No part of this resource is to be posted on the Internet in any form. It may be shared digitally with students through Google Classroom or other password-protected sites only.

In need of a math review packet for other grades? Click the images below to view my other packets.



## Digital Self-Grading Version of this Math Packet:

The digital version of this packet is broken up into 5 separate Google Forms Quizzes (one for each practice page of the pdf packet).

To use the digital version of this packet, you will need to first make sure that you are logged into your Google account. (If you have more than one account, be sure to use the account you use for school.)

Add each form to your Google Drive by clicking the links below and then clicking "make a copy". You will now have your own original copies of the forms in your Google account.

You can assign the forms to your students using Google Classroom or through another <u>secure</u> classroom site that only your students can access. (The links may <u>not</u> be posted freely on the Internet.)

# Click the links below to make copies of each of the Google Forms:

- #1: Multiplying & Dividing Whole Numbers
- #2: Decimal Basics
- #3: Decimal Operations
- <u>#4: Fraction Operations</u>
- #5: Measurement



# PLAY HUNDREDS OF REVIEW GAMES FREE!

You get **1 FREE WEEK** of access to my website <u>classgrit.com</u> as a thank you for purchasing this product!



#### PLAY ALL THESE CLASS GAMES & BUILD YOUR OWN!



OR

go to classgrit.com/ThankYou/

#### Multiplying Whole Numbers

<b>۲</b>		·················
:   <sup> </sup> .	Write the problem vertically	
2.	Multiply the ones digit of the bottom number by each of the digits in the top number, right to left	ex: 3,481 x 142
3.   	Bring down a zero and then multiply the tens digit of the bottom number by each digit in the top number, right to left	x 3,481 <u>142</u>
 : 4. 	Bring down two zeros and repeat with the hundreds digit of the bottom number	6962 + 139240 348100
, 5. ; 5.	Add up all of the products	494,302

#### Dividing Whole Numbers

- 1. Write out the long division problem with the first number (dividend) underneath the division symbol and the second number (divisor) to the left of the division symbol
- 2. Divide the divisor into the smallest part of the dividend it can go into and write the number of times it can go in on top of the division symbol
- 3. Multiply the number on top by the divisor and write the product under the number you divided into in step 2
- 4. Subtract your product from the number above it
- 5. Bring down the next digit of the dividend
- 6. Repeat steps 2-5 until there is nothing left to bring down.
- 7. If your last subtraction answer is not zero, write the remainder on top

ex: 6,425 ÷ 21

21)

05 R 20

6425

20

25

05

Find each product. Show your work.

1. 238 x 5	2. 832 x 156	3. 4,899 x 67	4. 756 x 300
5. 19 x 863	6. 188 x 732	7. 3,249 x 173	8. 609 x 840

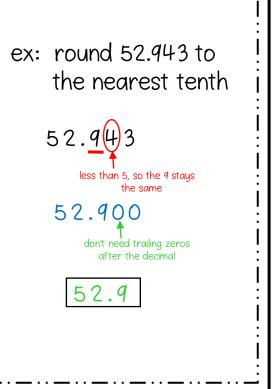
Find each quotient. Show your work.

9. 876 ÷ 2	10. 9,473 ÷ 5	11. 396 ÷ 24	12. 8,911 ÷ 45
13. 700 ÷ 12	14. 1,065 ÷ 15	15. 2,737 ÷ 305	16. 4,516 ÷ 22

17. Mrs. Kleim bought 5 boxes of 15 pencils to give to	18. Sarah and her 3 friends split a bag of candy
her students. If she has 26 students in her class,	evenly. They each ate 13 pieces of candy and there
how many pencils can she give each student? How	were 2 pieces leftover. How many pieces of candy
many pencils will she have left over?	were originally in the bag?

## Rounding with Whole Numbers $\mathcal{E}$ Decimals

	<u> </u>	· · — ·	<u> </u>		<b>-</b> · ·	· · -		· · · — ·
ten-thousands	thousands	hundreds	tens	ones		tenths	hundredths	thousandths
	leep a oundin	<u> </u>		ne left	t of	f the	place	you a
le	ess tho	in 5, k	eep th	ie roui	ndir	ng digit	t the s	g digit ame. git by
	hange ounding							you a : decim



## Word Form & Expanded Form

- 1. <u>Word Form</u>: write the whole number in word form, translate the decimal to "and",  $\mathcal{E}$  write the decimal as if it were a whole number, followed by the name of the place of the last digit
- 2. <u>Expanded Form</u>: write the value of each nonzero digit separately, with addition signs between them

ex: 209.315

two hundred nine and three hundred fifteen thousandths

200 + 9 + 0.3 + 0.01 + 0.005

## Comparing & Ordering Decimals

Compare the whole number portions of the numbers. If they are different write > for greater than or < for less than.</li>
If the whole numbers are the same, compare each digit to the right of the decimal point, one at a time until you find digits that are different. (If

necessary, add zeros at the end of a decimal.)

ex: 13.702 13.74
13 = 13
13.7 = 13.7
13.70 < 13.74
So, 13.702 < 13.74

#### Round the number 21,498.2536 to the nearest indicated place.

19. tenth	20. hundred	21. thousandth	22. one
23. thousand	24. hundredth	25. ten	26. ten-thousand

Complete the chart below.

Standard Form	Expanded Form	Word Form
3.962	27.	28.
29.	100 + 2 + 0.09	30.
31.	32.	Five thousand six hundred eighty-five and twelve hundredths
8,770.006	33.	34.
35.	900 + 10 + 4 + 0.3 + 0.02 + 0.008	36.
37.	38.	Two thousand nine and thirty-five thousandths

#### Compare each pair of numbers by writing <, >, or = in the provided circle.

<sup>39.</sup> 0.046 0.13 <sup>40.</sup> 9.52 90.13		41. 24.13 24.130	42. 15.96 15.906	
43. 0.964 0 1	44. 6.83 (6.825	45. 7.256 7.24	46. 32.9 3.290	

Order the numbers from least to greatest.

47. 6.86, 6.8, 7, 6.9, 6.827	48. 12.03, 1.2, 12.3, 1.203, 12.301

#### Adding & Subtracting Decimals

· · ·	. <u> </u>	Write the problem vertically, lining up the decimal points	ex: 12.8 - 1.52
i	2.	Add zeros, if necessary	12.780
	3.	Add or subtract the numbers as if they were whole numbers	- 1.52
	4.	Bring the decimal point straight down	
	· · · —		···—···—···—···—··

#### **Multiplying Decimals**

- Write the problem vertically with the numbers lined up to the right (decimals do NOT need to be lined up)
  Ignore the decimal points and multiply the
  - numbers as if they were whole numbers
  - 3. Count the total number of decimal places in the two factors and put a decimal point in the product so that it has that same number of decimal places

ex: 3.24 x 0.8
$x \xrightarrow{1}{3}, 24 \xrightarrow{2}{2} \text{ decimal places} \\ 0.8 \xrightarrow{1}{1} \text{ decimal place} \\ 3 \text{ decimal places} \\ 2592 \xrightarrow{1}{2}, 592 \\ 2.592 \end{array}$

#### **Dividing Decimals**

	_		
 		Write the dividend under the division symbol and the divisor in front of the division symbol	ex: 32.3 ÷ 0.5
     	2.	Move the decimal in the divisor after the number and then move the decimal in the dividend the same number of places and bring it up	(0.5) 32.3 30 $\downarrow$
:   :	3.	Ignore the decimal point and divide as if whole numbers	23
L : 	ł.	If there is a remainder, add a zero to the end of the dividend, bring it down, and then continue dividing until there is no remainder	$\frac{30}{30}$

49. 8.74 + 10.36	50. 37.4 – 8.55	51. 12.9 + 105.67	52. 450.89 - 213.33
53. 24.1 + 3.74	54. 14.76 – 9.8	55. 622.85 + 53.49	56. 67 – 14.06

Find each product or quotient. Show your work.

57. 4.5 x 6	58. 144.8 ÷ 4	59. 2.7 x 0.8	60. 6.2 ÷ 0.04
61. 8.9 x 2.5	62. 15.8 ÷ 0.5	63. 14.8 x 0.12	64. 16.2 ÷ 1.2

65. Ryan spent \$3.25 on lunch every day, Monday through Friday. If he had \$20 at the start of the week, how much money did he have left after Friday?	66. Three friends went out to lunch. The bill came to \$47.31. If they split the bill evenly, how much money does each friend owe?

## Adding $\mathcal{E}$ Subtracting Fractions

[	— . I.	Rename the fractions to equivalent fractions with common denominators	ex: $4\frac{4}{q} + \frac{2}{3}$
 :	2.	Add or subtract the numerators and keep the denominator the same	$+ \begin{array}{c} 4\frac{4}{q} \times \frac{1}{x} & \frac{4}{q} \\ + \begin{array}{c} 2 \times \frac{3}{2} & 6 \end{array}$
   	3.	If mixed numbers, add or subtract the whole numbers	+ $\frac{2}{3} \times \frac{3}{3} \frac{6}{q}$
 : 	4. . <u> </u>	If possible, simplify the answer $\mathcal{E}$ change improper fractions to mixed numbers	$4  \frac{10}{q} = 5  \frac{1}{q}$

## **Multiplying Fractions**

 : I. 	Turn a whole number into a fraction by giving it a denominator of 1	ex: $6 \times \frac{2}{3}$
2.	Cross-simplify the fractions if possible	$\frac{2}{4} \times \frac{2}{3} = \frac{4}{1}$
3.	Multiply the 2 numerators and the 2 denominators	$\frac{1}{1} \times \frac{3}{3} = \frac{1}{1}$
 	If possible, simplify the answer & change improper fractions to mixed numbers	= 4

## **Dividing Fractions**

 I.	Turn a whole number into a fraction by giving it a denominator of 1	ex: $12 \div \frac{1}{2}$
2.	Keep the I <sup>st</sup> fraction the same, change the division symbol to multiplication, and flip the 2 <sup>nd</sup> fraction to its reciprocal	$\frac{12}{1} \div \frac{1}{2}$
3.	Multiply the 2 fractions	12 2 24 []
4.	If possible, simplify the answer & change improper fractions to mixed numbers	$\frac{12}{1} \times \frac{2}{1} = \frac{24}{1} = 24$

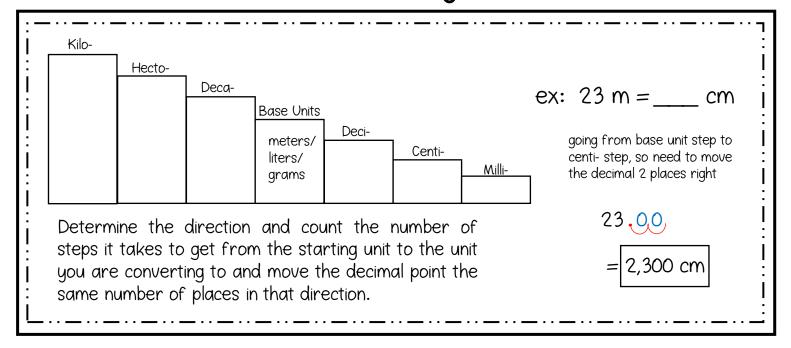
67. $\frac{7}{8} + \frac{5}{6}$	68. $\frac{q}{10} - \frac{1}{2}$	69. $\frac{3}{11} + \frac{2}{3}$	70. $\frac{11}{12} - \frac{13}{18}$
71. $4\frac{5}{q} + 7\frac{1}{3}$	72. $12\frac{q}{14} - q\frac{3}{7}$	73. $3\frac{3}{5} + 2\frac{3}{4}$	74. $2\frac{2}{15} - 1\frac{2}{3}$

Find each product or quotient. Show your work.

75. $\frac{1}{6} \times \frac{3}{4}$	76. $6 \div \frac{1}{3}$	77. 15 x $\frac{2}{3}$	78. $\frac{1}{2} \div 3$
74 × 10	· · · · · · · · · · · · · · · · · · ·	<i>a</i> 5 3	eo 11 · 1
79. $\frac{1}{6} \times 10$	80. $\frac{1}{4} \div 2$	81. $\frac{5}{9} \times \frac{3}{20}$	82. $4 \div \frac{1}{5}$

83. Jacqui ran 1 $1/_2$ miles on Monday, Wednesday, and Friday and $3/_4$ mile on Tuesday and Thursday. How far did she run in all?	84. Tyrell gave 3 packs of baseball cards to his friends. He gave each friend 1/3 of a pack. How many friends got baseball cards?

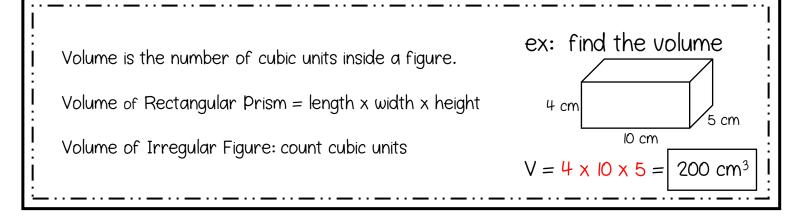
#### The Metric System



#### The Customary System

Length	Weight	Capacity	ex: 18 c = pt
ft = 12 in   yd = 3 ft   mi = 5,280 ft	1 lb = 16 oz 1 T = 2,000 lb	c = 8 fl oz   pt = 2 c   qt = 2 pt   gal = 4 qt	cups are smaller units of measure than pints, so need to divide
		nit to a smaller unit, maller unit to a larger	$18 \div 2 = 9$ pints

#### Volume



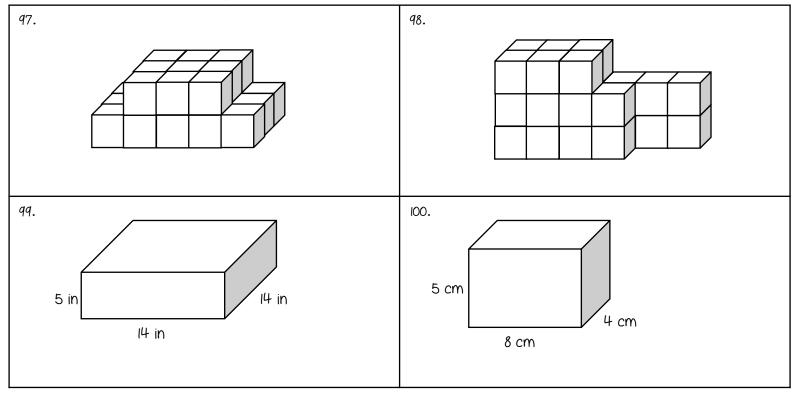
#### Convert each Metric measurement. Show your work.

85. I.9 km = m	86. 23 g = mg	87. 350 ml = kl
88. 0.07 kg = cg	89. $6 \text{ cm} = \_\_\_ \text{m}$	90. 35 ml = l

Convert each Customary measurement. Show your work.

91. 48 in = ft	92. 6 pt = c	93. 3 T = lb
94. I.5 mi = ft	95. 32 pt = gal	96. 32 oz =lb

Find the volume of each figure. Show your work.



Find each product. Show your work.

1. 238 x 5	2. 832 x 156	3. 4,899 x 67	4. 756 x 300
1,190	129,792	328,233	226,800
5. 19 x 863	6. 188 x 732	7. 3,249 x 173	8. 609 x 840
16,397	137,616	562,077	511,560

Find each quotient. Show your work.

9. 876 ÷ 2	10. 9,473 ÷ 5	11. 396 ÷ 24	12. 8,911 ÷ 45
438	1,894 R3	16 R12	198 RI
13. 700 ÷ 12	14. 1,065 ÷ 15	15. 2,737 ÷ 305	16. 4,516 ÷ 22
58 R4	71	8 R297	205 R6

17. Mrs. Kleim bought 5 boxes of 15 pencils to give to	18. Sarah and her 3 friends split a bag of candy
her students. If she has 26 students in her class,	evenly. They each ate 13 pieces of candy and there
how many pencils can she give each student? How	were 2 pieces leftover. How many pieces of candy
many pencils will she have left over?	were originally in the bag?
2 pencils/student 23 pencils leftover	54 pieces of candy

Round the number 21,498.2536 to the nearest indicated place.

19. tenth	20. hundred	21. thousandth	22. one
21,498.3	21,500	21,498.254	21,498
23. thousand	24. hundredth	25. ten	26. ten-thousand
21,000	21,498.25	21,500	20,000

Complete the chart below.

Standard Form	Expanded Form	Word Form
3.962	<sup>27.</sup> 3 + 0.9 + 0.06 + 0.002	<sup>28.</sup> three and nine hundred sixty- two thousandths
<sup>29.</sup> 102.09	100 + 2 + 0.09	<sup>30.</sup> one hundred two and nine hundredths
<sup>31.</sup> 5,685.12	<sup>32.</sup> 5,000 + 600 + 80 + 5 + 0.1 + 0.02	Five thousand six hundred eighty-five and twelve hundredths
8,770.006	<sup>33.</sup> 8,000 + 700 + 70 + 0.006	<sup>34.</sup> eight thousand seven hundred seventy and six thousandths
<sup>35.</sup> 914.328	900 + 10 + 4 + 0.3 + 0.02 + 0.008	<sup>36.</sup> nine hundred fourteen and three hundred twenty-eight thousandths
<sup>37.</sup> 2,009.035	<sup>38.</sup> 2,000 + 9 + 0.03 + 0.005	Two thousand nine and thirty-five thousandths

Compare each pair of numbers by writing <, >, or = in the provided circle.

39. 0.046 < 0.13	40. 9.52 < 90.13	41. 24.13 = 24.130	42. 15.96 15.906
43. 0.964 < 1	44. 6.83 (>) 6.825	45. 7.256 7.24	46. 32.9 3.290

Order the numbers from least to greatest.

47. 6.86, 6.8, 7, 6.9, 6.827	48. 12.03, 1.2, 12.3, 1.203, 12.301
6.8, 6.827, 6.86, 6.9, 7	1.2, 1.203, 12.03, 12.3, 12.301

49. 8.74 + 10.36	50. 37.4 – 8.55	51. 12.9 + 105.67	52. 450.89 - 213.33
19.1	28.85	118.57	237.56
53. 24.1 + 3.74	54. 14.76 – 9.8	55. 622.85 + 53.49	56. 67 – 14.06
27.84	4.96	676.34	52.94

Find each product or quotient. Show your work.

57. 4.5 x 6	58. 144.8 ÷ 4	59. 2.7 x 0.8	60. 6.2 ÷ 0.04
27	36.2	2.16	155
61. 8.9 x 2.5	62. 15.8 ÷ 0.5	63. 14.8 x 0.12	64. 16.2 ÷ 1.2
22.25	31.6	1.776	13.5

65. Ryan spent \$3.25 on lunch every day, Monday through Friday. If he had \$20 at the start of the week, how much money did he have left after Friday?	66. Three friends went out to lunch. The bill came to \$47.31. If they split the bill evenly, how much money does each friend owe?
\$3.75	\$15.77

67. $\frac{7}{8} + \frac{5}{6}$	68. $\frac{q}{10} - \frac{1}{2}$	69. $\frac{3}{11} + \frac{2}{3}$	70. $\frac{11}{12} - \frac{13}{18}$
۱ <u>17</u> 24	$\frac{2}{5}$	31 33	<del>7</del> 36
71. $4\frac{5}{q} + 7\frac{1}{3}$ $11\frac{8}{q}$	72. $12\frac{9}{14} - 9\frac{3}{7}$ $3\frac{3}{14}$	73. $3\frac{3}{5} + 2\frac{3}{4}$	74. $2\frac{2}{15} - 1\frac{2}{3}$
$  \frac{8}{q} $	3 <sup>3</sup> /4	$6\frac{7}{20}$	74. $2\frac{2}{15} - 1\frac{2}{3}$ $\frac{7}{15}$

Find each product or quotient. Show your work.

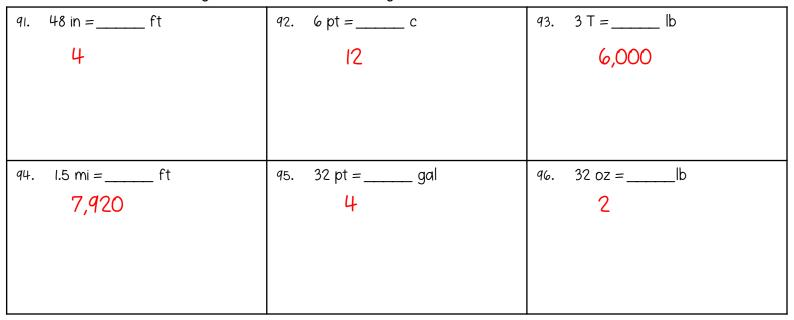
75. $\frac{1}{6} \times \frac{3}{4}$	76. $6 \div \frac{1}{3}$	77. 15 x $\frac{2}{3}$	78. $\frac{1}{2} \div 3$
$\frac{1}{8}$	18	Ю	$\frac{1}{6}$
79. $\frac{1}{6} \times 10$	80. $\frac{1}{4} \div 2$	81. $\frac{5}{9} \times \frac{3}{20}$	82. $4 \div \frac{1}{5}$
79. $\frac{1}{6} \times 10$ $1\frac{2}{3}$	$\frac{1}{8}$	1 12	20

83. Jacqui ran 1 $1/2$ miles on Monday, Wednesday, and Friday and $3/4$ mile on Tuesday and Thursday. How far did she run in all?	84. Tyrell gave 3 packs of baseball cards to his friends. He gave each friend 1/3 of a pack. How many friends got baseball cards?	
6 miles	9 friends	

Convert each Metric measurement. Show your work.

85. I.9 km = m	86. 23 g = mg	87. 350 ml = kl
1,900	23,000	0.00035
88. 0.07 kg = cg	89. $6 \text{ cm} = \_\_\_ \text{m}$	90. 35 ml = l
7,000	0.06	0.035

Convert each Customary measurement. Show your work.



Find the volume of each figure. Show your work.

